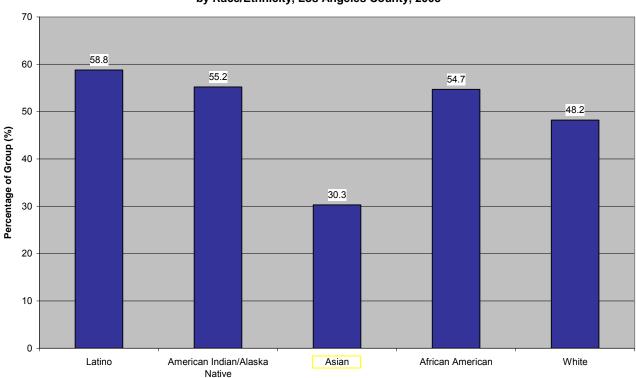
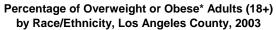
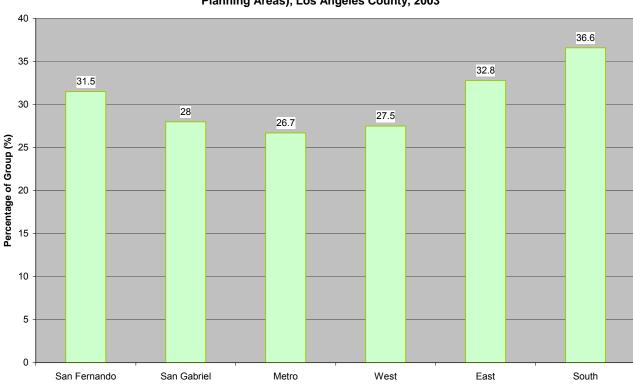
Obesity in LA County's Asian Population





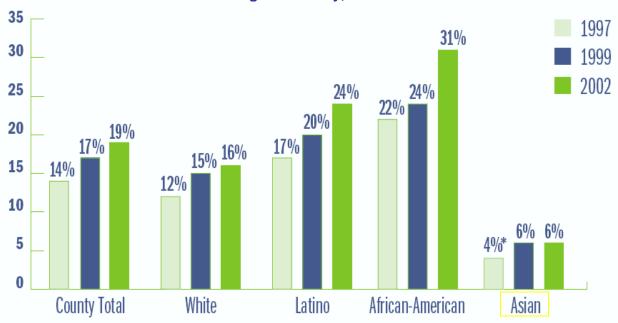


Source: 2003 California Health Interview Survey AskCHIS: <u>http://www.chis.ucla.edu</u>



Percentage of Asian Adults (18+) Who Are Overweight or Obese, for selected SPAs (Service Planning Areas), Los Angeles County, 2003

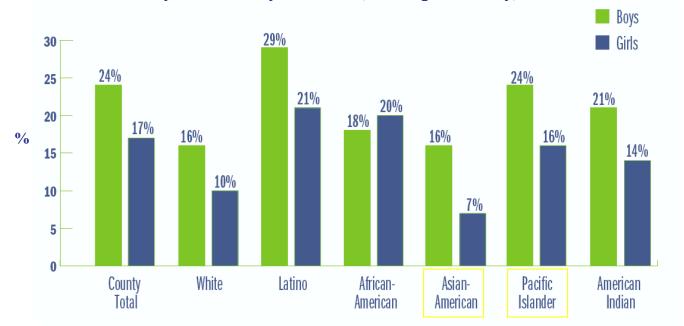
Source: 2003 California Health Interview Survey AskCHIS: <u>http://www.chis.ucla.edu</u> Prevalence of Obesity Among Adults (18+) by Race/Ethnicity, Los Angeles County, 1997–2002



* Estimate based on small sample size (n<30) and should be viewed with caution.

Obesity is defined as a body mass index (BMI) of 30 or greater. Overweight is defined as a BMI of 25-29.9. BMI=(weight (lbs.)/[height (in.)] 2) x 703.

County of Los Angeles, Department of Public Health, Public Health Report: Obesity on the Rise, 2003 http://lapublichealth.org/ha/reports/habriefs/lahealth073003_obes.pdf (Page 1)



Prevalence of Overweight Among Children in Grades 5, 7 and 9 by Race/Ethnicity and Gender, Los Angeles County, 2001

* In children, the term "overweight" is used instead of "obesity." Childhood overweight is defined as a BMI greater than or equal to the 95th percentile for age and at risk for overweight as BMI ≥ 85th percentile and <95th percentile for age based on standardized growth curves developed by the Centers for Disease Control and Prevention. These curves are based on height and weight measurements taken on children from 1963 through 1980, before the onset of the overweight epidemic.

County of Los Angeles, Department of Public Health, Public Health Report: *Obesity on the Rise, 2003* Thttp://lapublichealth.org/ha/reports/habriefs/lahealth073003_obes.pdf (Page 2)