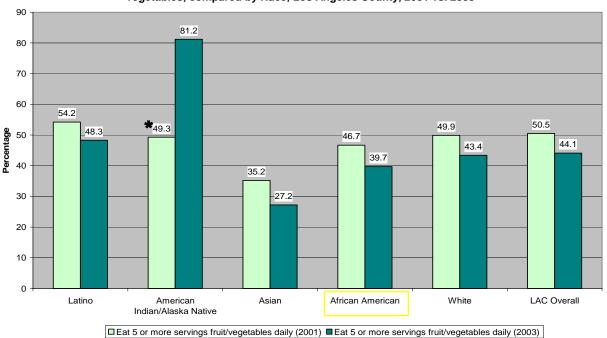
Diet & Nutrition - LA's Black Population

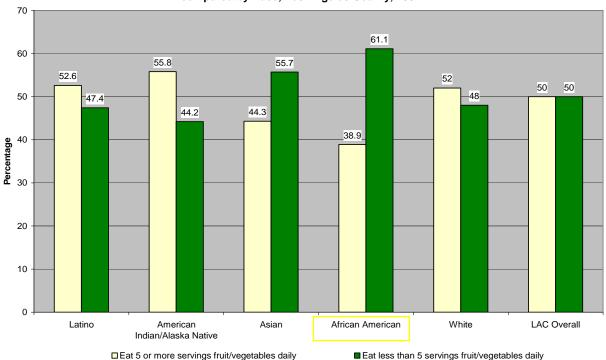
Percentage of Children (ages 2-11 years) who eat five or more servings daily of fruits and vegetables, compared by Race, Los Angeles County, 2001 vs. 2003



* = Data not reliable.

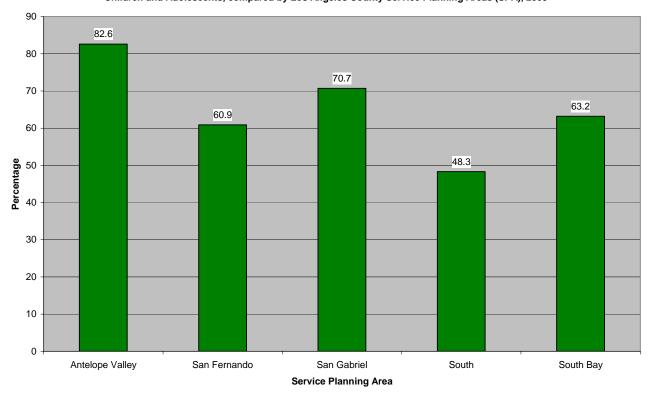
California Health Interview Survey, 2003 (UCLA Center for Health Policy Research) www.chis.ucla.edu

Percentage of Adults (18+) who eat five or more servings daily of fruits and vegetables, compared by Race, Los Angeles County, 2001



California Health Interview Survey, 2003 (UCLA Center for Health Policy Research) www.chis.ucla.edu

California Health Interview Survey: Fast food eaten 2 or more times on previous day among African American Children and Adolescents, compared by Los Angeles County Service Planning Areas (SPA), 2003



California Health Interview Survey, 2003 (UCLA Center for Health Policy Research) www.chis.ucla.edu